Spatial and seasonal variations in microplastic concentrations in Portland's freshwater

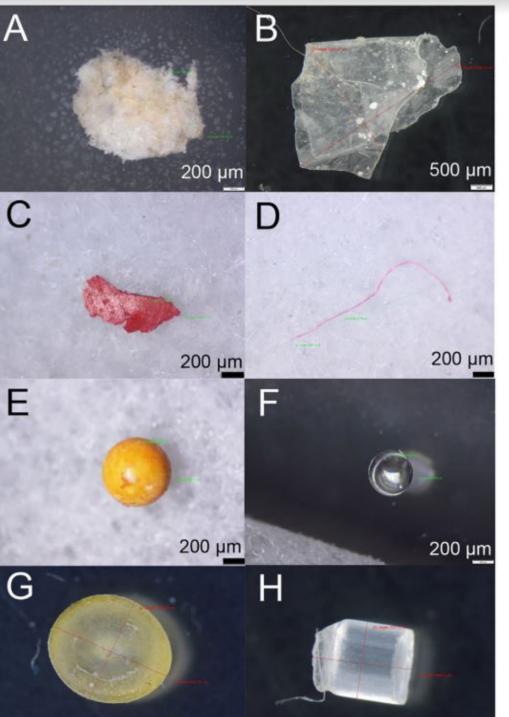
Becky Talbot & Heejun Chang Department of Geography Portland State University


Clackamas River Water Providers December 8, 2021



## Microplastics

- Pieces of plastic  $\leq 5$ mm
- Primary vs. secondary production (Horton et al. 2017)
- Various forms fiber, fragment, film, foam, pellet
  - Can be indicative of sources (Xiong et al. 2019)





# Links with Spatial Factors

- Urban land use
  - Plastic production, hotspots for litter (Deng et al. 2020)
  - Wastewater treatment plants (McCormick et al. 2016)
- Population density (Fan et al. 2019, Grbić et al. 2020
- Agricultural land use
  - Biosolids (Mahon et al. 2017)
  - High plastic use (Campanale et al. 2020)

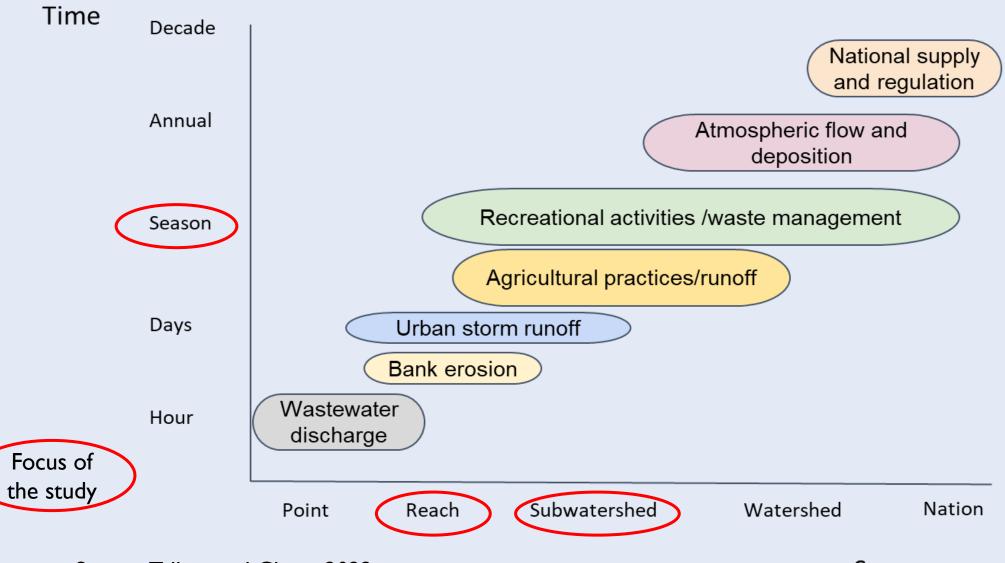
## Links with Temporal Factors

- Seasonality and precipitation
  - Variations in MP concentrations between dry and wet seasons (Campanale et al. 2020, Eo et al. 2019)
- Flow rates
  - Lower flow rates → Accumulation of MPs (Barrows et al. 2018, Kapp and Yeatman 2018)



Photo: B. Talbot

#### Scale issues



Source: Talbot and Chang 2022

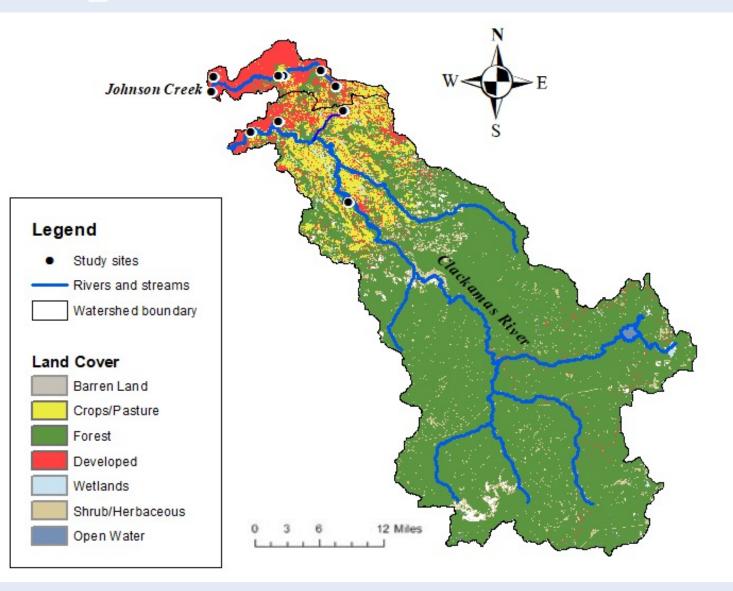
Space

## **Research Questions**

- Examine MP spatiotemporal distributions in Portland watersheds that have varying degrees of urban development and differing land cover types at different spatial scales
  - How are MP concentrations influenced by:
    - Watershed attributes (e.g., land use, elevation)
    - Seasonality (Flow rate and precipitation)
  - What morphologies of MPs are present, and what ties can be made to potential sources?

# Study Area

- Johnson Creek watershed
  - Telford
  - Regner
  - Kelley Creek
  - Sycamore
  - Milwaukie
  - Crystal Springs Creek
- Clackamas watershed
  - Estacada
  - Deep Creek
  - Rock Creek
  - Near Oregon City



#### Data Collection

- Surface water samples
  - Plankton tow net (mesh =  $64\mu m$ ) equipped with flow meter
  - Samples collected for 15-minute intervals
  - 3 samples/site
- 3 sampling sessions
  - Dry season August
  - Wet season September and February




Photo: E Granek

## Sample Analysis

- Organic matter digestion
  - 10% KOH solution
- Density separation
  - Hypersaline solution
  - Vacuum filtration
- Microscope analysis
- µFTIR analyses
  - Identify specific polymers

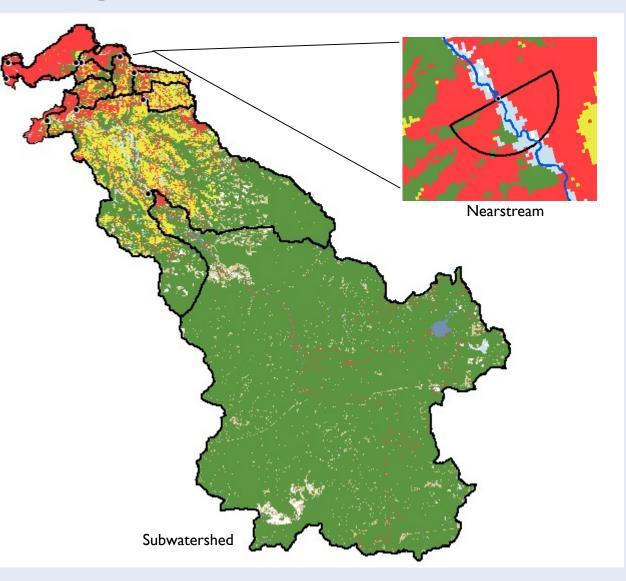




Photos: B. Talbot

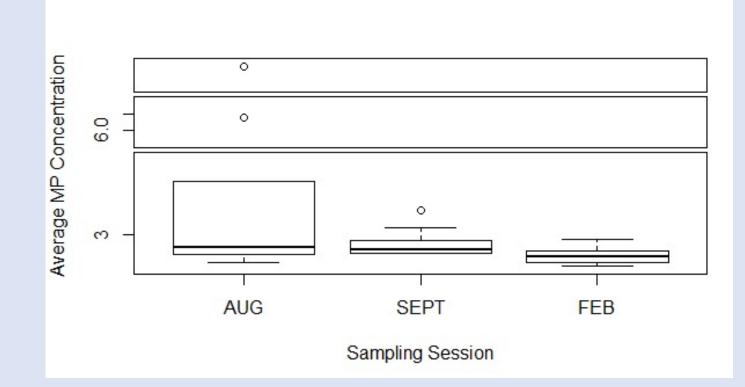
## Data Analysis

- Nonparametric statistics
  - Kruskal-Wallis for seasonal comparison
  - Spearman rank for relating MP to watershed variables
- Two spatial scales of analysis
  - Subwatershed (delineated in ArcGIS)
  - Nearstream (500m upstream buffer)



## **Results: Influence of Seasonality**

- MP concentrations vary across seasons
  - Significant differences in MPs between August and February (H = 6.1342, p < 0.05)</li>
    - Dry season potential accumulation of MPs
  - No significant first flush effect observed



#### Flow and Precipitation

#### • Flow rate

- Negative correlation between flow rate and MPs in August (r = -0.85, p<0.05)</li>
  - Decreased flow rate facilitated the accumulation of MPs
- Wet season no correlations observed between MPs and flow
- Precipitation
  - Positive correlation between MPs and antecedent precip (24hr) in February



August

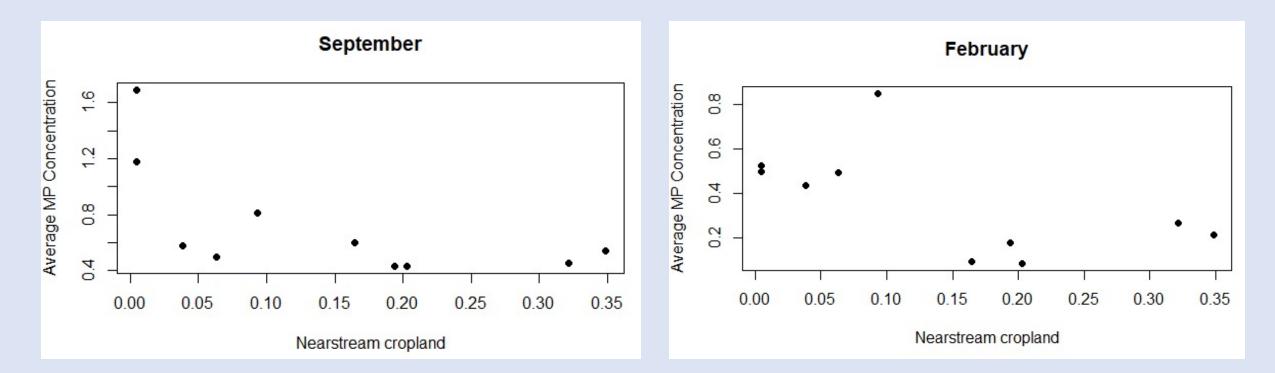
February

#### Johnson at Sycamore

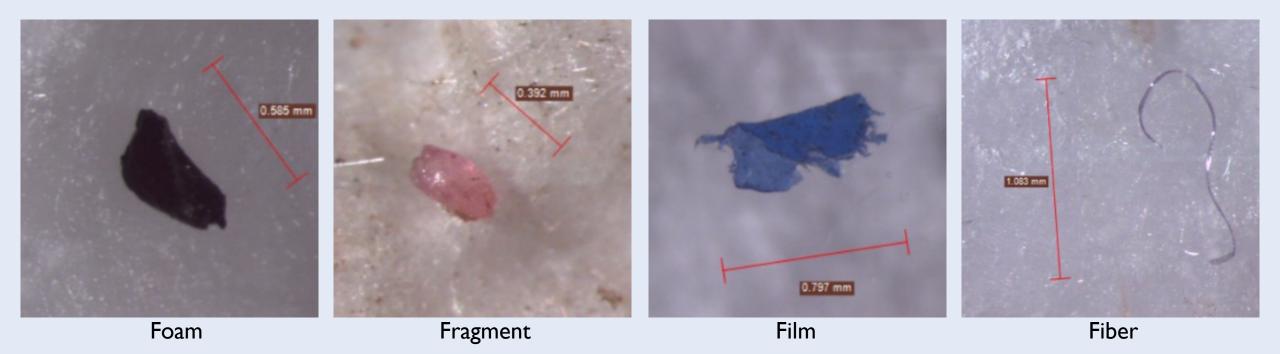
Photos: R. Wood, B. Talbot

#### Land Cover

- Nearstream scale
  - Negative correlation with agricultural lands
    - September (r = -0.72, p < 0.05)
    - February (r = -0.67, p < 0.05)



## Microplastic Morphologies



Photos: B. Talbot

Tire Wear Particles (TWP)

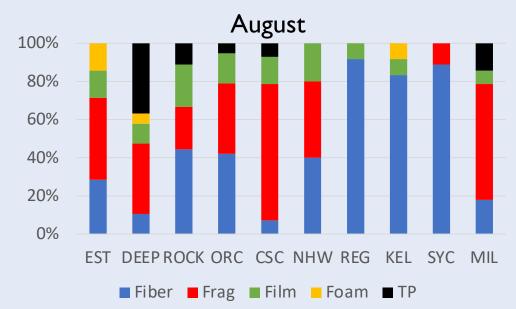
- Significant difference in TWP concentrations between August and September
  - TWPs flushed into waterways at the onset of the wet season
  - Pose a severe threat to salmon (Tian et al. 2020)





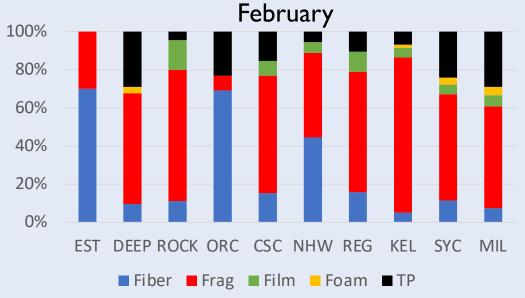
Photos: B. Talbot

### **Microplastic Morphologies**

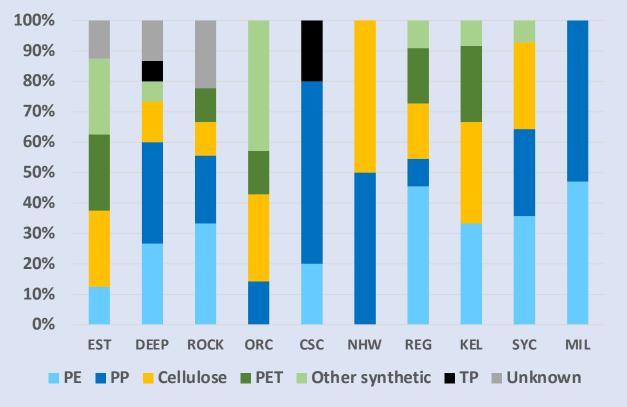


September 100% 80% 60% 40% 20% 0% EST DEEP ROCK ORC CSC NHW REG KEL SYC MIL

■ Fiber ■ Frag ■ Film ■ Foam ■ TP



# **Polymer Identification**



- Polyethylene (PE): Plastic bags
- Polypropylene (PP): Packaging materials, clothing
- PET (Polyethylene terephthalate)
  - 2% 6% 9% 30% 9% 17%

• Plastic bottles

PE PP Cellulose PET Other synthetic TP Unknown

## Summary

- Links with several spatial and temporal variables
  - Not necessarily true for every sampling session
- Importance of nearstream analyses and emphases on specific point sources (Barrows et al. 2018, Dikareva and Simon 2019)
- Early rains flush tire wear particles into freshwater environments
- Fragments and fibers were the dominant microplastic morphologies
- Polyethylene and polypropylene were the most common polymers
  - Consistent with previous research (e.g., Fan et al. 2019, Xiong et al. 2019)

# Acknowledgments

- Funding agencies
  - City of Portland
  - City of Gresham
  - Clackamas River Water Providers
  - East Multnomah Soil and Water Conservation District
  - Sigma Xi
  - PSU Faculty Enhancement Grant
- WISE group members for their input and support
- Dr. Elise Granek and the ACE lab members for their guidance and support
- Kurt Carpenter (USGS) for the use of sampling equipment
- Dr. Susanne Brander and Emily Pedersen (OSU), for analyzing samples with FTIR spectroscopy













#### References

- Barrows, A. P.W., K. S. Christiansen, E.T. Bode, and T. J. Hoellein. 2018. A watershed-scale, citizen science approach to quantifying microplastic concentration in a mixed land-use river. *Water Research* 147:382–392.
- Campanale, C., F. Stock, C. Massarelli, C. Kochleus, G. Bagnuolo, G. Reifferscheid, and V. F. Uricchio. 2020. Microplastics and their possible sources: The example of Ofanto river in southeast Italy. *Environmental Pollution* 258:113284.
- Deng, H., R. Wei, W. Luo, L. Hu, B. Li, Y. Di, and H. Shi. 2020. Microplastic pollution in water and sediment in a textile industrial area. *Environmental Pollution* 258:113658.
- Dikareva, N., and K. S. Simon. 2019. Microplastic pollution in streams spanning an urbanisation gradient. *Environmental Pollution* 250:292–299.
- Eo, S., S. H. Hong, Y. K. Song, G. M. Han, and W. J. Shim. 2019. Spatiotemporal distribution and annual load of microplastics in the Nakdong River, South Korea. *Water Research* 160:228–237.
- Fan, Y., K. Zheng, Z. Zhu, G. Chen, and X. Peng. 2019. Distribution, sedimentary record, and persistence of microplastics in the Pearl River catchment, China. *Environmental Pollution* 251:862–870.
- Grbić, J., P. Helm, S. Athey, and C. M. Rochman. 2020. Microplastics entering northwestern Lake Ontario are diverse and linked to urban sources. *Water Research* 174:115623.
- Horton, A. A., A. Walton, D. J. Spurgeon, E. Lahive, and C. Svendsen. 2017. Microplastics in freshwater and terrestrial environments: Evaluating the current understanding to identify the knowledge gaps and future research priorities. *Science of the Total Environment* 586:127–141.
- Kapp, K. J., and E. Yeatman. 2018. Microplastic hotspots in the Snake and Lower Columbia rivers: A journey from the Greater Yellowstone Ecosystem to the Pacific Ocean. *Environmental Pollution (Barking, Essex: 1987)* 241:1082–1090.
- Mahon, A. M., B. O'Connell, M. G. Healy, I. O'Connor, R. Officer, R. Nash, and L. Morrison. 2017. Microplastics in Sewage Sludge: Effects of Treatment. Environmental Science & Technology 51 (2):810–818.
- Mani, T., and P. Burkhardt-Holm. 2020. Seasonal microplastics variation in nival and pluvial stretches of the Rhine River From the Swiss catchment towards the North Sea. Science of The Total Environment 707:135579.
- McCormick, A. R., T. J. Hoellein, M. G. London, J. Hittie, J.W. Scott, and J. J. Kelly. 2016. Microplastic in surface waters of urban rivers: concentration, sources, and associated bacterial assemblages. *Ecosphere* 7 (11):e01556.
- Talbot, R., and H. Chang. 2022. Microplastics in freshwater: A global review of factors affecting spatial and temporal variations. Environmental Pollution 292:118393.
- Tian, Z., H. Zhao, K.T. Peter, M. Gonzalez, J. Wetzel, C. Wu, X. Hu, J. Prat, E. Mudrock, R. Hettinger, A. E. Cortina, R. G. Biswas, F.V. C. Kock, R. Soong, A. Jenne, B. Du, F. Hou, H. He, R. Lundeen, A. Gilbreath, R. Sutton, N. L. Scholz, J.W. Davis, M. C. Dodd, A. Simpson, J. K. McIntyre, and E. P. Kolodziej. 2021. A ubiquitous tire rubber–derived chemical induces acute mortality in coho salmon. Science 371 (6525):185–189.
- Xiong, X., C.Wu, J. J. Elser, Z. Mei, and Y. Hao. 2019. Occurrence and fate of microplastic debris in middle and lower reaches of the Yangtze River From inland to the sea. *Science of The Total Environment* 659:66–73.